



Table of Contents

Eighth Grade Goals
Goal Setter Follow-Up Questions
Cluster Finder Results
Career Card (1st copy) 6-7
Career Card (2nd copy) 8-9
Career Pitch
Career Reflection
Proposal: Introduction (Writing Committee)12-13
Proposal: Supplies (Budgeting Committee)
Proposal: Budget (Budgeting Committee)
Proposal: Scheduling (Planning Committee)
Proposal: Plan of Action (Planning Committee)
Proposal: Inspiration & Evidence (Advertising Committee)18-19
Self Evaluation
Community Makeover Reflection
Choices Explorer Major Finder Results
My Majors
College Info from the Web24-25
Grade 8 Skills Checklist

This is a checklist of good study habits. The more "always" answers you have, the better you'll do in school.

EIGHTH GRADE GOALS

Every month, you will pick <u>one</u> habit that you want to improve. For the first month we will be checking in every two weeks. For the rest of the year we will be checking in once a month. If you have a "no," your goal is to make it a "sometimes." If you have a "sometimes," your goal is to make it an "always." Once you've reached one goal, you can move on to another. By the end of the year, you'll be a super student (if you're not already)!

year ke it an y)!	No.

	N=	No	s= s	ometi	imes	A=	- Alw	ays										
CTUDY LIABITC		Today's Date			Check-In Date 1			Check-In Date 2			Check-In Date 3			Check-In Date 4			Check-In Date 5	
STUDY HABITS	N	S	A	N	S	Α	N	S	A	N	S	Α	N	S	Α	N	S	Α
1. Do I attend school every day?																		
2. Do I arrive at school on time?																		
3. Do I come to class prepared?																		
4. Do I write down homework assignments in the same place, every day?																		
5. Do I stick with a class assignment or task until it is done?																		
6. Do I ask a teacher or another student for help when I don't understand something?																		
7. Do I take part in class discussions or activities?																		
8. Do I complete all class assignments and projects?																		
9. Do I complete all homework assignments and projects?																		
10. Do I always check to see if I have all of my materials before I leave school?																		
11. Do I look at my notes every day in order to review what I have learned?																		
12. Do I have a time and place when I study for each subject?																		
13. Do I know where to go for extra help?																		
14. Do I get the extra help I need?																		

This is a checklist of good study habits. The more "always" answers you have, the better you'll do in school.

EIGHTH GRADE GOALS

Every month, you will pick one habit that you want to improve by the next check-in date.

N= No S= Sometimes A= Always

	Chec	:k-In D	ate 6	Chec	k-In D	ate 7	Chec	:k-In D	ate 8	Chec	k-In D	ate 9	Chec	k-In Do	ate 10	Chec	k-In Do	ate 11	
STUDY HABITS																			
	Ν	S	Α	N	S	Α	Ν	S	Α	N	S	Α	Ν	S	Α	Ν	S	Α	
1. Do I attend school every day?																			
2. Do I arrive at school on time?																			
3. Do I come to class prepared?																			
4. Do I write down homework assignments in the same place, every day?																			
5. Do I stick with a class assignment or task until it is done?																			
6. Do I ask a teacher or another student for help when I don't understand something?																			
7. Do I take part in class discussions or activities?																			
8. Do I complete all class assignments and projects?																			
9. Do I complete all homework assignments and projects?																			
10. Do I always check to see if I have all of my materials before I leave school?																			
11. Do I look at my notes every day in order to review what I have learned?																			
12. Do I have a time and place when I study for each subject?																			
13. Do I know where to go for extra help?																			
14. Do I get the extra help I need?																			

Goal Setter Follow-Up Questions

1. W	√hat	study	skill	did	YOU	pick	to	work	on?
------	------	-------	-------	-----	-----	------	----	------	-----

2. What difficulties do you imagine you might have improving this study skill? (For example, forgetting to bring home your homework or getting distracted by your friend in math class.)

3. Who or what do you think can help you meet your goal of improving this study skill?

Check-In Date 1

1. Did you succeed in reaching your goal? If yes, explain how you accomplished your goal. If you have not reached your goal yet, explain what challenges you faced.
2. If you reached your goal, select a new study habit to work on this upcoming week and record it in the space below.
3. If you did not reach your goal, explain how you are going to overcome the challenges you faced this past week.
Check-In Date 2
1. Did you succeed in reaching your goal? If yes, explain how you accomplished your goal. If you have not reached your goal yet, explain what challenges you faced.
2. If you reached your goal, select a new study habit to work on this upcoming week and record it in the space below.
3. If you did not reach your goal, explain how you are going to overcome the challenges you faced this past week.

Interest Profiler Results

There are so many careers to choose from. Keep a list of the ones that interest you.



Student name:

Date:

Take the Interest Profiler in RUReadyND.com. Review your results, and then list your favorite six careers below.

- 1.
- 2.
- 3.
- 4.
- 5.
- 6.

Look through the rest of your careers list. Write down any additional careers you'd like to explore, as well as other careers you'd like to investigate that may not have appeared on your Interest Profiler list.

- 1.
- 2.
- 3.
- 4.
- 5.

My two career selections are: (to be completed at the end of class)

- 1.
- 2.

Career Card

Is this career for you?
Use this page for
all the details.

Use this form to record important details about your selected careers.

Career:

What They Do: Job Description
In your own words, write a general job description for a person in this career.
List three specific tasks this person might do in a typical day.
•
•
•

What They Do and Interview: Working Conditions

Describe the working conditions of this career.

- Where do people typically work?
- Whom do they work with?

How many hours a week do people typically work? (You may need to multiply the hours per day by the number of days worked per week.)
What To Learn: Education
What is the minimum level of education required for this career?
Explain any additional education for this career. (Include name and number of years for this type of school.)

How much travel or stress is involved? What else does the job demand?

Career Card

Is this career for you?
Use this page for
all the details.

Use this form to record important details about your selected careers.

Career:

What They Do and Interview: Working Conditions

Describe the working conditions of this career.

- Where do people typically work?
- Whom do they work with?

How many hours a week do people typically work? (You may need to multiply the hours per day by the number of days worked per week.)
What To Learn: Education
What is the minimum level of education required for this career?
Explain any additional education for this career. (Include name and number of years for this type of school.)

How much travel or stress is involved? What else does the job demand?

Is this a good career for someone you know? Tell them about the good, the bad, and the in-between.



Career Pitch:

(name of career)

Select your favorite career from the three you researched. Use the career card for that career to complete the pitch below.

If you enjoy....

List at least three exciting or positive things about this career.

- •
- •
- •

If you don't mind...

List two possible negative things about this career.

- •
- •

If you are someone who...

List two characteristics or values of someone you think would fit this career.

- •
- •

Then consider a career as a...

Write the career below.

To prepare for this career, it takes...

Describe the education and training required for this career.

Which career is for you? Explain why.

Career Reflection

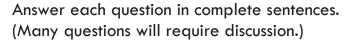
Listen carefully to each career pitch from students in your group. When you've heard all the pitches, choose the career that you think is the best fit for you and explain your answer below.

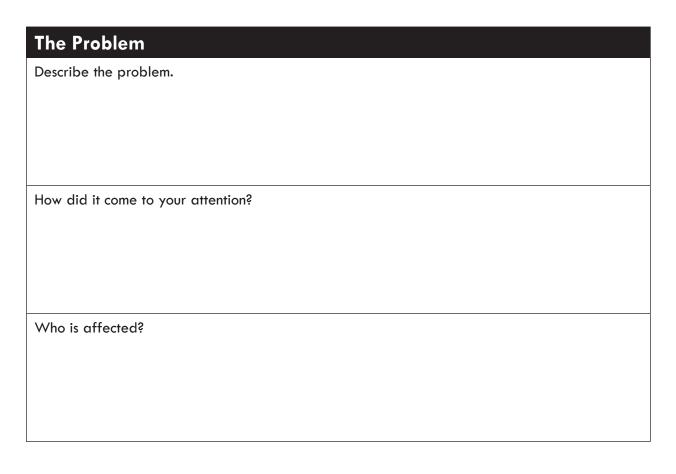
Top Career Choice:

I chose this career because (check all that apply): □ I like the day-to-day responsibilities. (Explain)
☐ The working conditions are a good match for my personality. (Explain)
☐ I am willing to complete the education needed for this career. (Explain the necessary education for this career and why you are willing to complete it.)
One obstacle that might prevent me from pursuing this career is
One thing I can do to overcome this obstacle is

Use the following pages to create your community makeover proposal.

Proposal: Introduction (Writing Committee)





The Project
Describe your project.

The Project
Who will do the work?
When will they do it?
What adults need to give permission?
(If they've already given permission, describe the details. If you still need to get permission, explain who will set up an appointment and who will do the talking.)
What adults can help with the project? Have they agreed to do this? If so, please attach advisor agreements.
Who will benefit from this project?
How will your project make a change in your community?

Proposal: Supplies (Budgeting Committee)

Directions:

- 1. First, list all the supplies you will need to complete your project in the left-hand column below. Once you have completed this list raise your hand for a "Teacher Check."
- 2. Next, determine what items can be borrowed and what items will need to be bought. If you can borrow an item, write the person who will lend it on the "Borrow" line. If you'll have to buy an item, check the "Buy" column.
- 3. Finally, you are going to research the prices of these items at three different stores, provided by your teacher. Write the name of each store on the chart below. Check prices online, and write down the cost of each item at each store. (Note: Your teacher will help you with this step.)
- 4. Add up all of the items to see which store is cheapest. (NOTE: You can only compare the totals if you have prices for everything.)

Supplies Needed	Borrow?	Buy?	Store 1	Store 2	Store 3
Which store total is	cheapest?				

Proposal: Budget (Budgeting Committee)

Note: If you are borrowing items, include them in the list below and list the price as \$0.00.

Item	Cost per unit	Quantity	Total

TOTAL COST	' =
------------	------------

Proposal: Scheduling (Planning Committee)

Use this schedule to create your project plan.

STEP 1: LIST

In the "Things to Do" column, write down all the things you have to do to complete the project.

STEP 2: PRIORITIZE

In the second column, number the steps in chronological order. Number 1 should be the task that must be done first.

Things to Do	Order of Steps

Proposal: Plan of Action (Planning Committee)

Task Date to be Completed

Proposal: Inspiration & Evidence (Advertising Committee)

Your job is to provide the inspiring evidence that will get others excited about this project. Use one or more of the following methods to make your point.

Real-Life Examples
You may want to collect quotes in support of the project. (See sample Makeover Proposal, "Basketball for Lunch" for examples.)
Ask people who will be affected by the project how they feel about it. Real quotes from real people are the most convincing. (Be sure to ask permission if you're going to quote someone by name.)
Person #1:
Person #2:
Person #3:
Person #4:
Person #5:
You may want to tell the true story of someone who would benefit from your
help. Examples:
"We are having a rock concert to raise money for the American Cancer Society to do-
nate in honor of a teacher and fellow student at our school who have been previously diagnosed with leukemia."

18

(Spencer Middle School, WV)

(ASPCA website)

"Tyson, a one-year-old mixed-breed dog, inspires us daily with his wonderful spirit. When we found him, he had been severely beaten and had suffered serious injuries to

his left hind leg. Tyson is an amazing and adaptable pup."

Statistics (Facts and Figures)

How big is the problem? Do some research, and include the statistics in your pitch.

"There were 636,017 homeless people in America in 2011."

(National Alliance to End Homelessness website)

Or survey members of the community you'll be serving and include the results here.

"Out of 147 fifth and sixth graders, 87% thought a skate park was a good idea and would help the community. In the seventh and eighth grades, out of 185 students, 83% would like and would use a skate park."

(Spencer Middle School, VW)

Artwork

Use photos of an area that needs improvement.

Use sketches of what your finished project will look like.



Students from PS89 in the Bronx created a mural.



Students at Ripley HS, WV, planted a Memorial Garden.

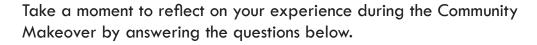
How did you contribute to your team?

Self Evaluation

Your name:					
Directions: Circle the number below each sentence that best describes your performance on the Makeover Challenge.					
I completed my share of	the work on the	project.			
Not really	Somewhat	Well	Extremely well		
I put a lot of effort into t	he work I did on	this project.			
Not really	Somewhat	Well	Extremely well		
I cooperated with the pe	ople in my group	.			
Not really	Somewhat	Well	Extremely well		
I listened respectfully to	my group memb	ers without int	errupting them.		
Not really	Somewhat	Well	Extremely well		
I asked for assistance when I needed it.					
Not really	Somewhat	Well	Extremely well		
I offered help and sugge	estions to my gro	up members w	hen they needed it.		
Not really	Somewhat	Well	Extremely well		
I shared in the planning of the project with my classmates.					
Not really	Somewhat	Well	Extremely well		
I showed leadership when working on this project.					
Not really	Somewhat	Well	Extremely well		

What did you learn about serving your community?

COMMUNITY MAKEOVER REFLECTION





- 1. The best thing about the Makeover Challenge was
- 2. The most difficult part of the Makeover Challenge was
- 3. One thing I learned about myself in the process of participating in the Makeover was
- 4. One thing I learned about my community by participating in the Makeover was
- 5. I am proud/not proud of my performance in the Makeover Challenge because
- 6. I think I will/will not seek out opportunities in the future to help within my community because

What kind of colleges interest you? Use RUReadyND.com to begin your search.



School Finder Results

Use the **School Finder** to find undergraduate schools (two- and four-year colleges) that meet your needs. On each page, check the kinds of things you prefer -- public or private school, big or small. If you're not sure, skip over that section. The School Finder will create a list of possible schools.

Print out your list and put it in your Portfolio by clicking Print This in the upper right corner of the screen, or copy your top choices here. An example has been done for you.

List five schools that were exact or close matches:

Type of School	City/State
four year	Fargo MD

List additional schools that interest you. You may include schools that were not on your list. (Do not include any schools listed above.)

- 6.
- 7.
- 8.
- 9.
- 10.

THE SCHOOL I AM RESEARCHING IS:

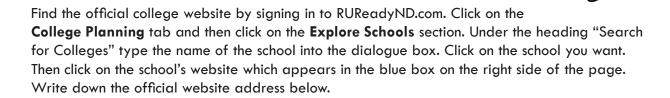
Your Search Criteria

You will see your criteria above your list of matching schools. Print out your list by clicking Print This in the upper right corner of the page and put it in your Portfolio, or copy your criteria below.

1. Location: (If you remember the region you selected, record just that name below.)
2. School Type:
3. Public or Private:
4. Setting:
5. School Size:
6. Entrance Difficulty:
7. Tuition:
8. Special Academic Programs:
9. Gender Balance:
10. Extracurricular Activities:
11. Student Housing:

COLLEGE INFO FROM THE WEB

Name of the School You're Investigating:



Official school website:

- 1. Facts and Figures:
 - · How many students attend this college?
 - How much does it cost to attend the school for one year (including tuition, room and board)?
- 2. Location and Campus:
 - Where is the school located? Is it in an urban, rural, or suburban setting?
 - Describe what the campus looks like based on what you find on the website.
- 3. Academics:
 - List one or two majors that interest you.
- 4. Student Life:
 - List two clubs, student organizations, or sports teams you find interesting at this school.

Describe what a freshman dorm is like.

5. Community:

 What kinds of activities are available for students on the weekend (such as restaurants, museums, shopping, nightlife)?

Grade 8 Skills Checklist

Use this page to keep track of the skills you're building.

Check the box that shows your level of skill in each area. Then answer the questions below.



SETTING GOALS

I can ...

Set a goal for myself and make a plan to reach it.	not at all	somewhat	very well
Choose high school courses with a future career in mind.	not at all	somewhat	very well

CAREERS

I can ...

Identify careers that match my interests.	not at all	somewhat	very well
Use RUReadyND.com to do independent research.	not at all	somewhat	very well
Evaluate careers based on daily activities.	not at all	somewhat	very well
Compare careers based on interviews with people who have the job.	not at all	somewhat	very well
Figure out whether a career is a good fit for me.	not at all	somewhat	very well

COMMUNICATION AND NETWORKING I can ...

Make phone calls and write e-mails that are OK for business.	not at all	somewhat	very well
Start and continue a conversation with someone I don't know very well.	not at all	somewhat	very well
Shake hands like a businessperson.	not at all	somewhat	very well
Identify people in my personal network.	not at all	somewhat	very well
Write a note thanking someone for his or her help.	not at all	somewhat	very well

COMMUNITY MAKEOVER

I can ...

Identify needs in my community.	not at all	somewhat	very well
Brainstorm project ideas and help to create a step-by- step plan.	not at all	somewhat	very well
Listen to the ideas of others and make my own ideas heard.	not at all	somewhat	very well

EDUCATION AFTER HIGH SCHOOL

I can ...

List the pros and cons of at least two kinds of postsecondary education.	not at all	somewhat	very well
Identify things to consider when choosing a tech school.	not at all	somewhat	very well
Identify important factors to consider when selecting a college.	not at all	somewhat	very well
Identify the type of information that can be found on a college website.	not at all	somewhat	very well
ldentify majors consistent with personal interests.	not at all	somewhat	very well

MONEY MATTERS

I can ...

Explain how a budget works.	not at all	somewhat	very well
Give reasons why saving money is a good idea.	not at all	somewhat	very well

- 1. What was your biggest accomplishment in Roads to Success this year? Explain.
- 2. Describe one way in which you were a valuable member of this class.
- 3. Describe one thing you'd like to learn more about or improve next year.